

Piecing our Lives

The monthly newsletter of
The West Alabama Quilters Guild

February, 2015
Volume 16, Number 2

In this issue:

Inez Says	2
A fish story!	
Basics and Beyond	3
Two Applique	
Techniques	
Program	3
Judy Balance:	
Designing Quilts	
Disakas	4
Photos	4
Major Workshop	5
Karen Combs	
Library Notes	6
,	
2017.01	
2015 Challenge	6
A Play on Words	
Minutes	7
Newsletter Sponsors	8
Tromoletter opensors	3



Elaine Poplin, our guest speaker in January, shares her scrappy Storm-at-Sea variation quilt, one of many wonderful quilts.

Remember to renew your membership for 2015. NOW.



President's letter:

We have a month full of activities ahead. Karen Combs presents her lecture and trunk show on Friday, Feb. 20th, at 7:00 at the TDOT. This is free and open to the public, so bring family and friends. Her workshop "Patchwork Illusions" is Saturday, Feb. 21st from 8:00-3:00.



Typically on Valentine's Day, but this year on Friday, February 13, we thank the TDOT for all that they do for us. Not only do they provide a room, rent free, for our meetings but also storage space for our library and tables and chairs. To show our appreciation, we prepare a great spread for lunch including hot food and desserts. Please help us thank them by bringing food and desserts to the TDOT at 11:00. We also need help with setting up at 11:00. Those good folks contributing food, please remember to pick up your crockpots Friday afternoon.

Our program for February is Judy Balance on "Designing a Quilt." She can help with our new challenge depicting a play on words, speaking of which, for the dog lovers amongst us here are some ideas:

It's a dog's life

Dog days of Summer

The tail is wagging the dog

Three Dog Night (or Knights)

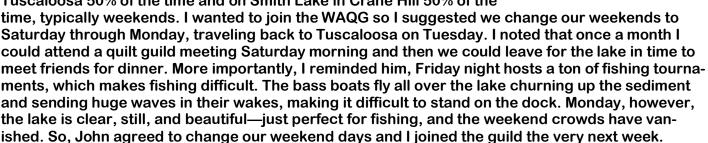
Hot Dog

Bone Appetit

It's Raining Cats and Dogs

Let Sleeping Dogs Lie

I thought I would share how I came to join the guild. My husband is very supportive of my hobby, quilting, as I am of his hobby, fishing. We live in Tuscaloosa 50% of the time and on Smith Lake in Crane Hill 50% of the



So now that John is a quilt spouse, here is what he has learned. John sent the following as part of his (intentionally) funny Christmas letter summarizing our year [comments in brackets are mine]:

"The trips begin in April with Inez and Ida [my mother] heading off to Paducah KY to the famous quilt conference [conference????] where they hang out with other quilters. You ask "What do quilters do?" I know, who cares? Near as John can tell, they drink wine and look at stuff hanging on walls for days and days. Then they purchase quilter stuff that John thankfully never knew existed while getting worked up talking about fabrics, stitches and "Wow what a deal I got on threads." Then they come home and force their husbands to look at photos and pretend to care about a week long monologue of every quilt they saw. And then they have the nerve to wonder why we drink. John spent his time with a real hobby rearranging his plastic worms."

And sew on,

Inez





February 14, 2015, Guild Meeting:

8:45 Basics and Beyond: We are going to try two new techniques. One will be easy and adds variety to your quilt blocks and the other will teach patience but the result it so stunning. Layered Applique and Reverse Applique. **Ana.**

9:30 Guild Business meeting

10:30 Program: Judy Ballance: "Designing a Quilt".

Judy Ballance comes to us from Huntsville where she has been an engineer with NASA for 28 years. She has been quilting for 12 years and loves to design and make art quilts. She is new to long arming but has 18 quilt tops to provide plenty of practice!

The March 14th meeting will be a tour of 3 or 4 sewing areas in the homes of WAQG members. We will adjourn after the refreshment time to drive in groups for a fun time to gain ideas for our own creative spaces.

Help with Hospitality Set-up and Clean up/take out Trash (we need 2 people each month)


February: Jamie S, Tara L, Peg L
March: Charlotte N,
April: Sue G, Laurie P-D
May:,
June: Dot B, Sandra B, Karen W
July: Beth M,
August:,
September: Laura R,
October:,
November:,
December (4 people): Beeky B. Nepey A





Hospitality

Bring food when you can as we all enjoy our goodies!



2013 WAQG Officers

President Inez R Vice Pres Paula B Secretary Judy S Treasurer Beth M

Board Members

Jamie S 13-15 Barbara W 14-16 <u>C</u>harlotte N 15-17

Committee Chairs Basics and Beyond Ana Community Service Sara Hospitality Faye, Diana S, Reita M Education Kentuck Charlotte N Library Susan A Membership Mary B Name Tag Drawing Joyce T **Sunshine Julie T** Mini Workshops Jacque T Major Workshop 2015 **Charlotte N** Major Workshop 2016 Paula **Newsletter** Laurie P-D Opportunity Quilt 2015 Beth M. 2016 Laurie P-D and Brenda P Publicity/Historical Sharon L Yearbook Mary B Challenge 2015 Board Quilt Show 2016: Beth M Telephone Tree Nan G Website Coordinator LPD

Retreats: Ana S























Productive quilters!
Retreat efforts, some
"Just Finish It" quilts
and Bring & Brag.



























2015 Major Workshop

Karen Combs

Friday, Feb. 20th, 7:00 pm. Program presentation and trunk show. Free and open to the public, so bring your friends. TDOT.





Saturday,
Feb. 21st. Workshop:
Patchwork Illusions
Starts early—at 8 am to be finished by 3 at TDOT. We have a waiting list as all seats are reserved. See Charlotte to check on availability. The Supply list is

available on our website: www.waqg.com.

2015 Mini Workshop Schedule

Saturday, March 21st: **Stack & Whack** with Brucie W. at TDOT.

April 11th after guild meeting: Sara T's White Applique Dress.

June 13th after guild meeting: Celtic Cross with Peg L.

August 8th after guild meeting: **Applique Techniques** with Inez.

Welcome New Members:

Jill

Augusta

Janie



Here is the proud winner of our 2014 Opportunity Quilt, Joannie R, with her son and nephew.







TOTEBAGS !!

More on page 7









2015 Challenge: A Play on Words

Rules

Limited to two entries per person. Entries must be in different categories and must be brought to the December 12th meeting.

Entry must depict a play on words. We encourage playful, fun-filled, pun-filled entries, but serious depictions are also valued. The entry can be any style (traditional, contemporary, or modern or a combination). Lettering and embellishments are encouraged, but not required.

The title or theme of the quilt must reflect a play on words and be visible. It can be part of the quilt design or you can write the title on paper and pin it to the quilt for the December meeting.

The quilt should be in a pillowcase that is labeled with the category you are entering. You should drop it off in the lobby when you arrive in December.

Item must be made with two or more layers of fabric held together with quilt stitching throughout.

Item must meet requirements and be entered in one of the following categories:

Larger wall hanging: each of the four sides must be at least 30 inches and no longer than 60 inches.

Smaller wall hanging: Each of the four side must be less than 30 inches.

Miscellaneous: This includes wearables, household items, 3-D sculptures. Item cannot be larger than 40 inches in any dimension.

Prize ribbons will be awarded based on the votes of members present at our December 12th meeting. We will have 1st, 2nd, and 3rd place ribbons in each category and a Best of Show ribbon.

The most important rule is: Have fun with this Challenge!


Assistance in Design (not in making the quilt)

Design Buddy: We encourage everyone to find a design buddy for this challenge with whom you can brainstorm possible quilts, discuss your ideas and how you might turn these ideas into a quilt, or figure out how to solve problems with your design or quilt.


Consultants: The following have volunteered to help anyone with designing their quilt: Charlotte N, Inez R, Laurie, Ana S, Jamie S, Susan A.

Library Notes:MISSING BOOKS!

Please check your shelves-no fines--just thanks for returning!



Make Your Bed by Leslee Evans #1831 or #1931



Adventures with Leaders & Enders by Bonnie Hunter #1862

Over-stocked with scraps and strips?

<u>Try these for inspiration, tips and free</u> patterns:

Elaine Wick Poplin - messygoat.com (January WAQG speaker)

Bonnie Hunter - quiltville.blogspot.com includes *Cute Tutes*: links to 100+ patterns and tips from other quilt blogs Katrina Kahn - sunshowerquilts.blogspot.com, includes video on sewing leaders and enders and using Accuquilt

Suggestions and donations welcome! Retired books are on sale at meetings. Susan A, WAQG Library



Minutes January 10, 2015

Next Board meeting January 27 at 5:00 p.m. Jason's Deli

Mail: Colcasieu quilt guild from Sulphur, LA is having quilt show April 17-18. Anyone interested in submitting entry-please let them know. Thank you note received from Beth Millis for her quilt squares.

Announcements: 1) February lunch for TDOT workers on Feb. 13th. Please sign up to provide food if you can. 2) Hospitality sheet still has spots available for volunteers for setup and cleanup. 3) Bonnie Hunter system of scrapping and quilting-if interested, come to lunch at Jason's Deli and we will discuss.

Basics and Beyond: Reviewed use of rotary cutter and discussed log cabin blocks.

Major Workshop: Karen Coombs will be here Feb. 20. She will do free program Friday the 19th. Her material will be available for \$11/yd. Please pick up supply list today.

Mini Workshop: Next Saturday, 17th, Laurie P-D and Sue G will do their tote bag workshop. In March Brucie W will do a stack and whack workshop.

Library: Two books are available on stack and whack . Other books presented.

Membership: Members present-53 and there are 3 visitors present. Birthdays announced. Three new members today- Augusta A, Janie W and Jill S.

Name Tag: Names drawn were Diana S, Doris L K, and Debbie W.

Round Robin: Tara L and Christine LC proposing a mystery round robin. Please let them know if you are interested.

Newsletter: Deadline for newsletter submissions January 25.

Retreat: Next retreat will be in August.

Sunshine: Members needing prayers and cards announced.

Treasurer's Report: Beth M reported expenses and income.

Retreat quilts: Ana S, Joanne W, Melanie M, Peg L, Tara L, Christine LC, Joyce T, Dot B, and Shirley S.

Just Finish It and Bring and Brag: Rose O, Donna N, Diane A, Dot B, Pat S, Jamie S, Doris L K, Karen L, Diana M, Hallie O, Melanie M, Steven H, Judy R E, Nancy F, Marjorie S and Martha S.

Bring and Brag- Debbie W, Hallie O, Nan G, Deanna T, Teresa M, Martha M, Martha S, Marjorie S, Tara L, Mary Lou P, Joanne W, Steven H, Inez R, Laura W, and Sandra B.







More photos from our totebag workshop













West Alabama Quilters Guild

P.O. Box 020059

Tuscaloosa, AL 35402

WAQG Meets at the Department of Transportation Building (1000 28th Avenue) on the second Saturday of each month

A not-for-profit organization





尚Husqvarna VIKING Sew Delightful

1875 McFarland Blvd N, Suite 200

Tuscaloosa, AL 35406.

Phone: 205-752-1700

E-mail: sewdelightful@comcast.net Website: sewdelightful.net

Longarm quilting, Monogramming and Embroidery, Heirloom Supplies and Sewing

Featuring Fine 100% Cotton Fabrics and all your sewing supplies.

Bring in this ad and receive 20% off a one-time purchase of regular priced merchandise. You must have coupon and certain exclusions apply. Limit one per custom er per newsletter.

Reminders:

Bring food on Friday Feb 13. We provide a hot lunch to our TDOT hosts!

Pay your Membership Dues this month. Newsletter lists will be purged—you don't want to miss any issues!

Show us your "Just Finish It" completed projects.

Sign up to help with hospitality setup and cleanup.

Friday, Feb. 20th—Karen Combs will give us a program and trunk show. 7pm at TDOT. Free and open to the public so bring family and friends.